# Scaling Laws of Multicast Capacity for Power-Constrained Wireless Networks under Gaussian Channel Model

Cheng Wang, Changjun Jiang, *Member*, *IEEE*, Xiang-Yang Li, *Senior Member*, *IEEE*, Shaojie Tang, Yuan He, *Member*, *IEEE*, Xufei Mao, *Student Member*, *IEEE*, and Yunhao Liu, *Senior Member*, *IEEE* 

**Abstract**—We study the asymptotic *networking-theoretic* multicast capacity bounds for *random extended networks* (REN) under *Gaussian channel model*, in which all wireless nodes are individually power-constrained. During the transmission, the power decays along path with attenuation exponent  $\alpha > 2$ . In REN, *n* nodes are randomly distributed in the square region of side length  $\sqrt{n}$ . There are  $n_s$  randomly and independently chosen multicast sessions. Each multicast session has  $n_d + 1$  randomly chosen terminals, including one source and  $n_d$  destinations. By effectively combining two types of routing and scheduling strategies, we analyze the asymptotic achievable throughput for all  $n_s = \omega(1)$  and  $n_d$ . As a special case of our results, we show that for  $n_s = \Theta(n)$ , the per-session multicast capacity for REN is of order  $\Theta(\frac{1}{\sqrt{n_dn}})$  when  $n_d = O(\frac{n}{(\log n)^{\alpha+1}})$  and is of order  $\Theta(\frac{1}{n_d} \cdot (\log n)^{-\frac{\alpha}{2}})$  when  $n_d = \Omega(\frac{n}{(\log n)})$ .

Index Terms—Multicast capacity, percolation, wireless ad hoc networks, random networks, achievable throughput.

# **1** INTRODUCTION

THE capacity scaling laws of wireless networks have received much attention from the researchers, especially after the pioneer work by Gupta and Kumar [2]. There are generally two kinds of capacity bounds. The first kind is called *information-theoretic* bound, which is obtained by allowing arbitrary (physical layer) cooperative relay strategies, [3]. The issue was first addressed by Xie and Kumar [4]. The second kind is called *networking-theoretic* bound [2], which is derived under the assumption that the signals received from nodes other than one particular transmitter are regarded as interference degrading the communication. It is intuitive that the optimal strategy for *networking-theoretic* bounds is to confine to nearest neighbor communication and maximize spatial reuse, because the interference generated by long communication would prevent most of the other nodes from communicating simultaneously, [2], [5]. In this paper, we focus on the networking-theoretic capacity that depends on the adopted network models, including deployment models, scaling models, communication models, and the pattern of traffic sessions (unicast, broadcast, or multicast). Here, we study *random networks*, where the nodes are randomly placed and their destinations are also randomly chosen.

Generally, two types of communication models are used. 1) The first is the binary-rate communication model under which if the value of a given conditional expression is beyond the threshold, the transmitter can send successfully to the receiver at a specific constant data rate; otherwise, it cannot send any. The protocol model (ProM) and physical model (PhyM) defined in [2] both belong to the binary-rate communication model. The conditional expression of ProM is the fraction of the distances from the particular transmitter and other transmitters to the intended receiver; the conditional expression of PhyM is SINR (signal to interference plus noise ratio). This model is simple, thus, analytically attractive. Many works therein are based on this model, e.g., [6], [7], [8], [9], [10], [11], [12], [13], [14], [15]. 2) The second is the continuous-rate communication model that determines the transmission rate at which the transmitter can communicate with receiver reliably, based on a continuous function of the receiver's SINR. Generally, two nodes  $v_i$  and  $v_j$  can establish a direct communication link, over a channel of bandwidth B, of rate  $R(v_i, v_j) = B \log_2(1 + (1/\eta) \operatorname{SINR}(v_j))$ . When  $\eta > 1$ , the receiver can achieve the maximum rate that meets a given bit error ratio (BER) requirement under a specific modulation and coding scheme; When  $\eta = 1$ , the receiver

C. Wang and C. Jiang are with the Department of Computer Science and Engineering, Tongji University, Building of Electronics and Information Engineering, Caoan Road 4800, Shanghai, China, and the Key Laboratory of Embedded System and Service Computing, Ministry of Education, Shanghai, China. E-mail: 3chengwang@gmail.com, cjjiang@tongji.edu.cn.

X.-Y. Li is with the Tsinghua National Laboratory for Information Science and Technology (TNLIST), Tsinghua University, Beijing 100084, China, the Department of Computer Science and Engineering, Tongji University, China, and the Department of Computer Science, Illinois Institute of Technology, 10 West 31st Street, Chicago, IL 60616. E-mail: xli@cs.iit.edu.

S. Tang is with the Department of Computer Science, Illinois Institute of Technology, 10 West 31st Street, Chicago, IL 60616. Email: stang7@iit.edu.

Y. He and Y. Liu are with the Tsinghua National Laboratory for Information Science and Technology (TNLIST), School of Software, Tsinghua University, Beijing 100084, China, and the Department of Computer Science, Hong Kong University of Science and Technology, Clear Water Bay, Kowloon, Hong Kong. E-mail: {heyust, yunhaoliu}@gmail.com.

<sup>•</sup> X. Mao is with the Beijing Key Lab of Intelligent Telecommunications Software and Multimedia, Beijing University of Posts and Telecommunications, Beijing 100876, China. E-mail: maoxufei@bupt.edu.cn.

Manuscript received 3 July 2009; revised 31 Mar. 2010; accepted 4 Feb. 2011; published online 17 Mar. 2011.

Recommended for acceptance by V. Leung.

For information on obtaining reprints of this article, please send e-mail to: tc@computer.org, and reference IEEECS Log Number TC-2009-07-0312. Digital Object Identifier no. 10.1109/TC.2011.63.

achieves the Shannon's capacity with additive Gaussian white noise, see [16], [17]. Then, in the case of  $\eta = 1$ , the *continuous-rate communication model* can be called *Gaussian channel model* (GCM), also called *generalized physical model* [18], [19].

About the relations among the ProM, PhyM, and GCM, we observe that: 1) For random dense networks (RDN) (where the area of deployment region is fixed and the node density increases to infinity), the ProM and PhyM can act as the reasonable simplifications of GCM; and if multiple communication and interference radii (or the thresholds of SINR) are permitted under the ProM (or the PhyM), the capacity derived under GCM can be equally derived under the ProM, and PhyM, and vice versa. 2) For random extended networks (REN) (where the node density is fixed to a constant and the area of the deployment region increases to infinity), the ProM and PhyM are overoptimistic and unrealistic, while the GCM can capture the nature of wireless channels better.

In this paper, we study the *networking-theoretic* multicast capacity for REN under GCM. We present both improved lower bound and improved upper bound on multicast capacity, compared with previous literature. See Section 3, for our main results. Some existing results can be derived by our results as the special cases, such as [3], [20], [21].

For studying the lower bound of multicast capacity, we design two types of multicast strategies for REN. In one type of scheme, we construct the routing based on percolation theory and schedule, short-hops, and long-hops, respectively. In the other type, we construct the routing without using the percolation theory, to avoid the bottleneck on the accessing path into highways [20]. Combining the two types of schemes, we obtain the achievable throughput as the lower bound of multicast capacity, which improves the previously best known results. We design our routing and schedule schemes based on several innovative techniques: by using backbone highway and second highway systems based on percolation theory, and parallel scheduling of nearby links. Second highway systems and parallel scheduling of nearby links, to the best of our knowledge, are not used in previous studies. In this work, we consider all cases in terms of the number of multicast sessions  $n_s = \omega(1)$  and that of destinations  $n_d$  per-session, while most known results put constraints on  $n_s$  and  $n_d$ .

On the other hand, for deriving upper bounds on multicast capacity, we apply several novel concepts, such as *lattice view* and *island*. One approach is to study the bottleneck on some links. We show that there exist some special links terminating in certain islands that will be used by many multicast sessions (thus high load) and its own data rate is small, thus, implying an upper bound on persession multicast capacity. Furthermore, for the lattice view consisting of cells of constant side length, by bounding the aggregated capacities and loads of such cells under any routing and scheduling schemes, we obtain another upper bound on per-session multicast capacity.

The rest of the paper is structured as follows: In Section 2, we introduce the network model. Main results are presented in Section 3. In Section 4, we present our general analysis techniques. In Section 5, we study upper bounds on multicast capacity. We design multicast strategies and analyze the

achievable throughput for *random extended networks* in Section 6. We review existing results in Section 7, and conclude the paper in Section 8.

# 2 NETWORK MODEL

We construct a *random network*  $\mathcal{N}(a^2, n)$  by placing nodes according to a Poisson point process (p.p.p.) of intensity  $\lambda(a^2, n) = \frac{n}{a^2}$  on the 2D plane and focusing on the square region  $\mathcal{A}(a^2) = [0, a] \times [0, a]$ . Thus, let  $a = \sqrt{n}$ , we obtain the REN. According to Chebyshev's inequality, we get that the number of nodes in  $\mathcal{A}(a^2)$  is within  $((1 - \epsilon)n, (1 + \epsilon)n)$ with high probability, where  $\epsilon > 0$  is an arbitrarily small constant. To simplify the description, we assume that the number of nodes is exactly *n*, without changing our results in order sense, [3], [20]. We are mainly concerned with the events that occur inside these squares with high probability (w.h.p.); that is, with probability tending to one as  $n \to \infty$ .

# 2.1 Multicast Capacity Definition

We first give the formal definition of capacity in our model. Let  $\mathcal{V} = \{v_1, v_2, \ldots, v_n\}$  denote the set of all ad hoc nodes. Assume that a subset  $S \subseteq \mathcal{V}$  of  $n_s = |S|$  random nodes will serve as the source nodes of  $n_s$  multicast sessions. We *randomly* and *independently* choose  $n_s$  multicast sessions as follows: To generate the *k*th  $(1 \le k \le n_s)$  multicast session, denoted by  $\mathcal{M}_{S,k}$ ,  $n_d + 1$  points  $p_{S,k_i}$   $(0 \le i \le n_d)$ , and  $1 \le n_d \le n - 1$ ) are randomly and independently chosen from the deployment region  $\mathcal{A}(a^2)$ . Denote the set of these  $n_d + 1$  points by  $\mathcal{P}_{S,k} = \{p_{S,k_0}, p_{S,k_1}, \ldots, p_{S,k_{n_d}}\}$ . Let  $v_{S,k_i}$  be the nearest ad hoc node from  $p_{S,k_i}$  (ties are broken randomly). In  $\mathcal{M}_{S,k}$ , the node  $v_{S,k_0}$ , serving as a source, intends delivering data to  $n_d$  destinations  $\mathcal{D}_{S,k} = \{v_{S,k_1}, v_{S,k_2}, \ldots, v_{S,k_{n_d}}\}$  at an arbitrary data rate  $\lambda_{S,k}$ . Let  $\mathcal{U}_{S,k} = \{v_{S,k_0}\} \cup \mathcal{D}_{S,k}$  be the spanning set of nodes for the multicast session  $\mathcal{M}_{S,k}$ .

Let  $\Lambda_{S,n_d} = (\lambda_{S,1}, \lambda_{S,2}, \dots, \lambda_{S,n_s})$  denote a *rate vector* of the multicast data rate of all multicast sessions. We follow the standard definition of a feasible rate vector  $\Lambda_{S,n_d} = (\lambda_{S,1}, \lambda_{S,2}, \dots, \lambda_{S,n_s})$  in [12], [21]. A multicast rate vector  $\Lambda_{S,n_d}$  is *feasible* if there is a  $T < \infty$  such that in every time interval (with unit seconds)  $[(t-1) \cdot T, t \cdot T]$ , every node  $v_{S,k_0} \in S$  can send  $T \cdot \lambda_{S,k}$  bits to all its  $n_d$  destinations. For a multicast rate vector, we define the *minimum per-session multicast throughput* (or *per-session multicast throughput* for simplicity) as  $\Lambda_{S,n_d}^p(n) = \min_{v_{S,k_0} \in S} \lambda_{S,k}$ .

- **Definition 1 (Achievable Per-Session Multicast Throughput).** A per-session multicast throughput  $\Lambda_{S,n_d}^{p}(n)$  is achievable for  $n_s$  multicast sessions (each session with  $n_d$ destinations) if there is a feasible rate vector  $\Lambda_{S,n_d} = (\lambda_{S,1}, \lambda_{S,2}, \ldots, \lambda_{S,n_s})$  such that  $\Lambda_{S,n_d}^{p}(n) = \min_{v_{S,k_0} \in S} \lambda_{S,k}$ .
- **Definition 2 (Multicast Capacity for Random Networks).** The per-session multicast capacity for a class of random networks is of order  $\Theta(g(n))$  if there are constants c > 0 and  $c < c' < +\infty$  such that

$$\begin{split} &\lim_{n \to +\infty} \Pr\left(\Lambda^{\mathrm{p}}_{\mathcal{S},n_d}(n) = c \cdot g(n) \text{ is achievable}\right) = 1, \\ &\lim_{n \to +\infty} \Pr\left(\Lambda^{\mathrm{p}}_{\mathcal{S},n_d}(n) = c' \cdot g(n) \text{ is achievable}\right) < 1. \end{split}$$

#### 2.2 Communication Model

We assume all nodes are individually power-constrained, i.e., for any node  $v_i$ , it transmits at a constant power  $P_i \in [P_{min}, P_{max}]$ , where  $P_{min}$  and  $P_{max}$  are some positive constants. Node  $v_j$  receives the transmitted signal from node  $v_i$  with power  $P_i \cdot \ell(v_i, v_j)$ , where  $\ell(v_i, v_j)$  indicates the path loss between  $v_i$  and  $v_j$ . We restrict ourselves to a model, where the interference at the receiver is simply regarded as noise, i.e., we focus on the *networking-theoretic bounds* instead of the *information-theoretic bounds*, [4], [22], [23], [24], [25], [26], [27]. Hence, any two nodes can establish a direct communication link, over a channel of bandwidth B, of rate

$$R(v_i, v_j) = B \log_2 \Biggl( 1 + rac{P_i \cdot \ell(v_i, v_j)}{N_0 + \sum_{v_k \in \mathcal{S}(i)/v_i} P_k \cdot \ell(v_k, v_j)} \Biggr),$$

where  $N_0$  is the ambient noise power at the receiver, and S(i) is the set of nodes transmitting when  $v_i$  is scheduled.

NOTATIONS. Throughout this paper, we use following notations:

- For a 2D line segment L = uv, |L| represents the euclidean distance between u and v. For a discrete set U, |U| represents its cardinality.
- For a continuous region A, we use ||A|| to denote its area. For an euclidean tree T, we use ||T|| to denote its total euclidean edge lengths.
- For a multicast session  $\mathcal{M}_{\mathcal{S},k}$  with spanning set  $\mathcal{U}_{\mathcal{S},k,k}$ let EMST( $\mathcal{M}_{\mathcal{S},k}$ ) or EMST( $\mathcal{U}_{\mathcal{S},k}$ ) denote the euclidean minimum spanning tree (EMST) over  $\mathcal{U}_{\mathcal{S},k,k}$  and EST( $\mathcal{M}_{\mathcal{S},k}$ ) or EST( $\mathcal{U}_{\mathcal{S},k}$ ) represent an euclidean spanning tree (EST) over  $\mathcal{U}_{\mathcal{S},k}$ .

To make the expression more concise,

• define two functions as

$$\begin{split} \max_{\text{order}} \{\varphi(n), \phi(n)\} &= \begin{cases} \Theta(\varphi(n)), & \text{if } \varphi(n) = \Omega(\phi(n)), \\ \Theta(\phi(n)), & \text{if } \phi(n) = \Omega(\varphi(n)), \end{cases} \\ \min_{\text{order}} \{\varphi(n), \phi(n)\} &= \begin{cases} \Theta(\varphi(n)), & \text{if } \varphi(n) = O(\phi(n)), \\ \Theta(\phi(n)), & \text{if } \phi(n) = O(\varphi(n)), \end{cases} \end{split}$$

• let  $\theta(n):[\varphi(n), \phi(n)]$  represent that  $\theta(n) = \Omega(\varphi(n))$ and  $\theta(n) = O(\phi(n))$ , and let  $\theta(n):(\varphi(n), \phi(n)]$  represent that  $\theta(n) = \omega(\varphi(n))$  and  $\theta(n) = O(\phi(n))$ .

# 3 MAIN RESULTS

Let the power attenuation function be

$$\ell(v_i, v_j) = \min\{1, |v_i v_j|^{-\alpha}\}$$

with  $\alpha > 2$  and  $N_0 > 0$ . We study the multicast throughput by taking all cases of  $n_s = \omega(1)$  and  $n_d : [1, n]$  into account. The general results are shown in Theorem 7. In this section, we summarize our results under the assumption that  $n_s = \Theta(n)$ , as a special case of our general results.

For the upper bounds, we have that

**Theorem 1.** The per-session multicast capacity for random extended networks is at most of order

$$\begin{cases} O\left(\frac{1}{\sqrt{n_d n}}\right) & \text{when} \quad n_d : \left[1, \frac{n}{(\log n)^{\alpha}}\right], \\ O\left(\frac{1}{n_d (\log n)^{\frac{\alpha}{2}}}\right) & \text{when} \quad n_d : \left[\frac{n}{(\log n)^{\alpha}}, n\right]. \end{cases}$$
(1)

For the lower bounds, we have that

**Theorem 2.** The per-session multicast capacity for random extended networks is at least of order

$$\begin{cases} \Omega\left(\frac{1}{\sqrt{n_d n}}\right) & \text{when} \quad n_d : \left[1, \frac{n}{(\log n)^{\alpha+1}}\right], \\ \Omega\left(\frac{1}{n_d(\log n)^{\frac{\alpha+1}{2}}}\right) & \text{when} \quad n_d : \left[\frac{n}{(\log n)^{\alpha+1}}, \frac{n}{(\log n)^2}\right], \\ \Omega\left(\frac{1}{\sqrt{nn_d} \cdot (\log n)^{\frac{\alpha-1}{2}}}\right) & \text{when} \quad n_d : \left[\frac{n}{(\log n)^2}, \frac{n}{\log n}\right], \\ \Omega\left(\frac{1}{n_d(\log n)^{\frac{\alpha}{2}}}\right) & \text{when} \quad n_d : \left[\frac{n}{\log n}, n\right]. \end{cases}$$
(2)

Combining Theorems 1 and 2, we obtain that

**Theorem 3.** The per-session multicast capacity for random extended networks is of order

$$\begin{cases} \Theta\left(\frac{1}{\sqrt{n_d n}}\right) & \text{when} \quad n_d : \left[1, \frac{n}{(\log n)^{\alpha+1}}\right], \\ \Theta\left(\frac{1}{n_d (\log n)^{\frac{\alpha}{2}}}\right) & \text{when} \quad n_d : \left[\frac{n}{\log n}, n\right]. \end{cases}$$
(3)

Observe that there is a gap between our upper bound and lower bound when  $n_d : \left[\frac{n}{(\log n)^{a+1}}, \frac{n}{\log n}\right]$ . The gap would be closed by presenting possibly new tighter upper bound and lower bound, and designing algorithms to achieve it.

# 4 TECHNICAL LEMMAS

#### 4.1 Techniques for Upper Bounds

We first give a new notion called *lattice view* by which some upper bounds can be derived.

- **Definition 3 (Lattice View).** Partition a square deployment region  $\mathcal{A}(a^2) = [0, a]^2$  into  $\left\lceil \frac{a}{g} \right\rceil^2$  cells of side length  $g:\left\lceil \frac{a}{\sqrt{n}}, a \right)$ , we call the produced lattice graph lattice view, and denote it by  $\mathbb{W}(a, g)$ .
- **Definition 4 (Island).** In a lattice view W(a, g), a cell is called island if it contains  $\Theta(\frac{n}{a^2} \cdot g^2)$  nodes and all its eight neighbor cells are empty.
- **Lemma 1.** There exists w.h.p. an island in the lattice view W(a, g), if

$$g \leq \frac{a}{2} \cdot \sqrt{\frac{(1-\epsilon) \cdot \log n}{2n}},$$

where  $\epsilon \in (0, 1)$  is constant.

Based on a given lattice view W(a, g), we next propose a useful result about arbitrary multicast trees.

**Lemma 2.** Given a multicast session  $\mathcal{M}_{\mathcal{S},k}$ , let  $\mathcal{T}_{\mathcal{S},k}$  be a multicast tree for  $\mathcal{M}_{\mathcal{S},k}$ , and let  $N(\mathcal{T}_{\mathcal{S},k}, a, g)$  denote the number of cells used by  $\mathcal{T}_{\mathcal{S},k}$  in  $\mathbb{W}(a,g)$ , then it holds that  $N(\mathcal{T}_{\mathcal{S},k}, a, g) = \Omega(\frac{1}{a} \cdot \|\mathrm{EMST}(\mathcal{M}_{\mathcal{S},k})\|)$  when  $n_d = O(\frac{a^2}{a^2})$ .

Under any multicast strategy  $\mathcal{F}$ , the load of each cell in a lattice view  $\mathbb{W}(a,g)$  can be classified into two types, i.e., *initial transmission load* and *relay burden*.

**Definition 5.** For any cell  $C_j \in W(a, g)$ ,  $j = 1, 2, ..., \lceil \frac{a^2}{g^2} \rceil$ , define the load of  $C_j$  as the number of the links whose transmitters or receivers are located in  $C_j$ ; among those links, call the number of the links whose transmitters or receivers belong to any spanning sets  $U_{S,k}$  (for  $v_{S,k_0} \in S$ ) the initial transmission load of  $C_j$ , and call the number of the other links the relay burden of  $C_j$ .

# 4.2 Techniques for Lower Bounds

In general, the lower bounds of network capacity are obtained by designing some specific strategies. Denote a multicast strategy by  $\mathcal{F}$ , and denote the corresponding routing and transmission scheduling scheme by  $\mathcal{F}^r$  and  $\mathcal{F}^t$ , respectively.

A routing scheme  $\mathcal{F}^r$  may have a hierarchical structure consisting of  $\tau$  phases corresponding to *subrouting schemes*  $\mathcal{F}^{r_1}, \mathcal{F}^{r_2}, \ldots, \mathcal{F}^{r_\tau}$ , where  $\tau \geq 1$  is a constant. Let  $\mathcal{V}(\mathcal{F}^{r_j})$ denote the set of nodes passed through by some multicast sessions under the routing scheme  $\mathcal{F}^{r_j}$ , for  $j \in [1, \tau]$ .

**Definition 6 (Sufficient Region).** For a node  $v_i^j \in \mathcal{V}(\mathcal{F}^{r_j})$ ,  $1 \leq j \leq \tau$ , and a multicast session  $\mathcal{M}_{\mathcal{S},k}$ ,  $1 \leq k \leq n_s$ , we call a region  $\mathcal{Q}(\mathcal{F}^{r_j}, \mathcal{M}_{\mathcal{S},k}, v_i^j)$  sufficient region if

$$\Pr\left(E\left(\mathcal{F}^{r_j}, \mathcal{M}_{\mathcal{S},k}, v_i^j\right)\right) \le \Pr\left(\tilde{E}\left(\mathcal{F}^{r_j}, \mathcal{M}_{\mathcal{S},k}, v_i^j\right)\right), \qquad (4)$$

where the event  $E(\mathcal{F}^{r_j}, \mathcal{M}_{S,k}, v_i^j)$  is defined as:  $\mathcal{M}_{S,k}$  is routed through  $v_i^j$  under the subrouting scheme  $\mathcal{F}^{r_j}$ ; and the event  $\tilde{E}(\mathcal{F}^{r_j}, \mathcal{M}_{S,k}, v_i^j)$  is defined as: A Poisson node is located in the region  $Q(\mathcal{F}^{r_j}, \mathcal{M}_{S,k}, v_i^j)$ .

**Lemma 3 (Achievable Throughput in Phase** *j*). For a random network  $\mathcal{N}(a^2, n)$ , if all nodes in  $\mathcal{V}(\mathcal{F}^{r_j})$  can sustain the rate of  $R_j$  under the transmission scheduling  $\mathcal{F}^t$ , and for  $k \in [1, n_s]$ , the areas of sufficient regions satisfy w.h.p. that

$$\left\| \mathcal{Q} \left( \mathcal{F}^{r_j}, \mathcal{M}_{\mathcal{S},k}, v_i^j \right) \right\| \le Q_j, \tag{5}$$

where  $Q_j$  is independent of k and i, then the achievable persession throughput during Phase j is of

$$\Lambda_{j} = \begin{cases} \Omega\left(\frac{R_{j}}{n_{s}} \cdot \frac{a^{2}}{Q_{j}}\right), & \text{when} \quad n_{s} = \left[\frac{a^{2}}{Q_{j}} \cdot \log n, n\right], \\ \Omega\left(R_{j} \cdot \frac{1}{\log n}\right), & \text{when} \quad n_{s} = \left(1, \frac{a^{2}}{Q_{j}} \cdot \log n\right]. \end{cases}$$
(6)

According to the principle of network bottleneck, we have,

**Lemma 4.** The throughput under a multicast strategy  $\mathcal{F}$ , consisting of  $\tau$  phases, is achieved of  $\Lambda = \min{\{\Lambda_j, \text{for } 1 \leq j \leq \tau\}}$ , where  $\Lambda_j$  is the throughput during Phase j.

# 5 UPPER BOUNDS OF MULTICAST CAPACITY

We study the upper bounds for REN under Gaussian channel model.

# **5.1** Lattice View $\mathbb{W}(\sqrt{n}, \frac{1}{3}\sqrt{\log n})$

From Lemma 1, for  $\epsilon = \frac{1}{9}$ , there is an island in the lattice view  $\mathbb{W}(\sqrt{n}, \frac{1}{3}\sqrt{\log n})$ . Thus, we get the following lemma.

- **Lemma 5.** Under Gaussian channel model, the per-session multicast capacity for REN is of order  $O(\frac{n}{n_s n_d} (\log n)^{-\frac{\alpha}{2}})$ .
- **Proof.** Denote an island in  $\mathbb{W}(\sqrt{n}, \frac{1}{3}\sqrt{\log n})$  by  $\mathcal{I}$ . For a link, say  $u \to v$ , where the receiver v is located in  $\mathcal{I}$ , its length is  $|uv| = \Omega(\sqrt{\log n})$ , then the capacity of this link is

IEEE TRANSACTIONS ON COMPUTERS, VOL. 61, NO. 5, MAY 2012

$$C_{u,v} \le B \log_2 \left( 1 + \frac{P_{max} |uv|^{-\alpha}}{N_0} \right) = O((\log n)^{-\frac{\alpha}{2}}).$$

Consider the initial transmission load of  $\mathcal{I}$ . According to (2) in the appendices, which can be found on the Computer Society Digital Library at http://doi. ieeecomputersociety.org/10.1109/TC.2011.63, and *union bounds*, we have that the initial transmission loads of all cells in  $\mathbb{W}(\sqrt{n}, \frac{1}{3}\sqrt{\log n})$  are w.h.p. of order  $\Omega(\frac{n_s \cdot n_d \log n}{n})$ . In addition, there are at most  $\Theta(\log n)$  simultaneous links terminating (or initiating) in  $\mathcal{I}$  since it contains  $\Theta(\log n)$  nodes inside. By the *pigeonhole principle*, there exists a link whose load is  $\Omega(\frac{n_s n_d}{n})$ . Then, the lemma follows from  $C_{u,v} = O((\log n)^{-\frac{\alpha}{2}})$ .

# **5.2** Lattice View $\mathbb{W}(\sqrt{n}, c)$

We adopt the lattice view  $\mathbb{W}(\sqrt{n}, c)$  to derive a new upper bound of the multicast capacity, where *c* is a constant such that  $m = \frac{n}{c^2}$  is an integer. First, we consider the throughput capacity of the cells in this lattice view.

- **Lemma 6.** The throughput capacity of any cell in  $\mathbb{W}(\sqrt{n}, c)$  is at most of order O(1).
- **Proof.** For any cell  $C_i$  in  $\mathbb{W}(\sqrt{n}, c)$ , denote the set of all links initiating (or terminating) in  $C_i$  that are scheduled simultaneously in time t by  $\Pi_i(t)$ . Since the number of nodes in any cell of  $\mathbb{W}(\sqrt{n}, c)$  is at most of order  $O(\log n)$ (by Lemma B in the appendices, which can be found on the Computer Society Digital Library at http://doi. ieeecomputersociety.org/10.1109/TC.2011.63), we get that  $\max_{\mathcal{C}_i \in \mathbb{W}(\sqrt{n}, c)} \{|\Pi_i(t)|\} = O(\log n)$ . Denote the transmitting power, length and rate of the *j*th link in  $|\Pi_i(t)|$  as  $P_{i,j} \in [P_{min}, P_{max}]$ ,  $l_{i,j}$  and  $\lambda_{i,j}$  for  $1 \leq j \leq |\Pi_i(t)|$ . Then, it holds that

$$\lambda_{i,j} \le B \log_2 \left( 1 + \frac{P_{i,j} \cdot \min\{1, l_{i,j}^{-\alpha}\}}{N_0 + \min\{1, (l_{i,j} + \sqrt{2}c)^{-\alpha}\} \sum_{k \ne j} P_{i,k}} \right).$$

Thus, we have  $\lambda_{i,j} = O(\frac{P_{i,j} \cdot \min\{1, l_{i,j}^{-\alpha}\}}{N_0 + \min\{1, (l_{i,j} + \sqrt{2}c)^{-\alpha}\}} \sum_{k \neq j} P_{i,k})$ . Since c > 0 is a constant, it holds that

$$\lambda_{i,j} = O\left(\frac{P_{i,j} \cdot \min\{1, l_{i,j}^{-\alpha}\}}{N_0 + \min\{1, l_{i,j}^{-\alpha}\} \sum_{k \neq j} P_{i,k}}\right)$$

Then, we obtain that

$$\lambda_{i,j} = O\left(\frac{2P_{i,j}}{\sum_{k=1}^{|\Pi_i(t)|} P_{i,k}}\right).$$

Furthermore, we get that  $\sum_{j=1}^{|\Pi_i(t)|} \lambda_{i,j} = O(1)$ , which completes the proof.

**Lemma 7.** For all multicast sessions  $\mathcal{M}_{\mathcal{S},k}$   $(1 \le k \le n_s)$ , it holds that when  $n_d = o(\frac{n}{\log n})$ 

$$\sum_{k=1}^{n_s} \|\mathrm{EMST}(\mathcal{M}_{\mathcal{S},k})\| = \Omega(n_s \cdot \sqrt{n_d \cdot n}).$$

**Proof.** Recall that for any multicast session, say  $M_{S,k}$ , a set of  $n_d + 1$  points are chosen *randomly* and *independently* from the deployment region A(n), denoted by

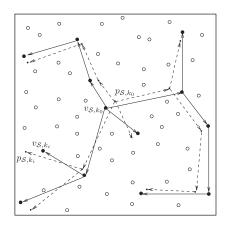


Fig. 1. Multicast session  $\mathcal{M}_{\mathcal{S},k}$ . The tree consisting of solid lines represents the EMST over  $\mathcal{U}_{\mathcal{S},k} = \{v_{\mathcal{S},k_i} | 0 \le i \le n_d\}$ , denoted by  $\mathrm{EMST}(\mathcal{U}_{\mathcal{S},k})$ . The tree consisting of dashed lines represents an EST over  $\mathcal{P}_{\mathcal{S},k} = \{p_{\mathcal{S},k_i} | 0 \le i \le n_d\}$ , denoted by  $\mathrm{EST}_0(\mathcal{P}_{\mathcal{S},k})$ , where for any  $0 \le i, j \le n_d$ ,  $p_{\mathcal{S},k_i} \to p_{\mathcal{S},k_j} \in \mathrm{EST}_0(\mathcal{P}_{\mathcal{S},k})$  if and only if  $v_{\mathcal{S},k_i} \to v_{\mathcal{S},k_j} \in \mathrm{EMST}(\mathcal{U}_{\mathcal{S},k})$ .

 $\mathcal{P}_{\mathcal{S},k} = \{p_{\mathcal{S},k_0}, p_{\mathcal{S},k_1}, \dots, p_{\mathcal{S},k_{n_d}}\}$ . Let EMST( $\mathcal{P}_{\mathcal{S},k}$ ) denote the EMST based on the set  $\mathcal{P}_{\mathcal{S},k}$ . Then, by Lemma D in the appendices, which can be found on the Computer Society Digital Library at http://doi. ieeecomputersociety.org/10.1109/TC.2011.63, it holds almost surely that

$$\sum_{k=1}^{n_s} \|\text{EMST}(\mathcal{P}_{\mathcal{S},k})\| = \Theta(n_s \sqrt{n_d n}).$$
(7)

Next, we build an EST  $\mathcal{T}_0 = \text{EST}_0(\mathcal{P}_{\mathcal{S},k})$  on the basis of EMST( $\mathcal{U}_{\mathcal{S},k}$ ), as illustrated in Fig. 1. Then,  $\|\text{EST}_0$  $(\mathcal{P}_{\mathcal{S},k}\| \geq \|\text{EMST}(\mathcal{P}_{\mathcal{S},k}\|)$ . Denote any edge  $p_{\mathcal{S},k_i} \rightarrow p_{\mathcal{S},k_j}$  by  $\langle i, j \rangle$  without confusion, then

$$\begin{split} \|\mathrm{EMST}(\mathcal{U}_{\mathcal{S},k})\|, \\ &\geq \sum_{\langle i,j\rangle\in\mathcal{T}_{0}} (|p_{\mathcal{S},k_{i}}p_{\mathcal{S},k_{j}}| - |p_{\mathcal{S},k_{i}}v_{\mathcal{S},k_{i}}| - |p_{\mathcal{S},k_{j}}v_{\mathcal{S},k_{j}}|), \\ &= \|\mathrm{EST}_{0}(\mathcal{P}_{\mathcal{S},k}\| - \sum_{\langle i,j\rangle\in\mathcal{T}_{0}} (|p_{\mathcal{S},k_{i}}v_{\mathcal{S},k_{i}}| + |p_{\mathcal{S},k_{j}}v_{\mathcal{S},k_{j}}|), \\ &\geq \|\mathrm{EMST}(\mathcal{P}_{\mathcal{S},k}\| - 2n_{d} \cdot \max\{|p_{\mathcal{S},k_{i}}v_{\mathcal{S},k_{i}}|, \quad \text{for } 0 \leq i \leq n_{d}\} \end{split}$$

Let  $\mathcal{D}(p_{\mathcal{S},k_i}, r(n))$  denote the disk centered at the point  $p_{\mathcal{S},k_i}$  with a radius r(n). Then, the number of nodes in  $\mathcal{D}(p_{\mathcal{S},k_i}, r(n))$ , denoted by  $N(p_{\mathcal{S},k_i}, r(n))$ , follows a Poisson distribution of mean  $\pi \cdot (r(n))^2$ . Let  $r(n) = 3\sqrt{\log n}$ , according to (2) in the appendices, which can be found on the Computer Society Digital Library at http://doi. ieeecomputersociety.org/10.1109/TC.2011.63, we have

$$\Pr\left(N(p_{\mathcal{S},k_i}, 3\sqrt{\log n}) \le \frac{9\pi}{2} \cdot \log n\right) \le \frac{1}{n^3}$$

Define  $N_{\min} := \min\{N(p_{\mathcal{S},k_i}, r(n)), \text{ for all } 0 \le i \le n_d, 1 \le k \le n_s\}$ . By *union bounds*, we get

$$\Pr\left(N_{\min} \le \frac{9\pi}{2} \cdot \log n\right) \le n_s \cdot (n_d + 1) \cdot \frac{1}{n^3} \le \frac{1}{n} \to 0,$$

which implies that for any  $1 \le k \le n_s$  and  $0 \le i \le n_d$ ,  $|p_{\mathcal{S},k_i}v_{\mathcal{S},k_i}| \le r(n) = 3\sqrt{\log n}$ , w.h.p.. Hence,

$$\sum_{k=1}^{n_s} \|\mathrm{EMST}(\mathcal{U}_{\mathcal{S},k})\| \ge \sum_{k=1}^{n_s} \|\mathrm{EMST}(\mathcal{P}_{\mathcal{S},k}\| - 6n_s \cdot n_d \cdot \sqrt{\log n}.$$

Following  $n_d = o(\frac{n}{\log n})$  and (7), it holds that  $\sum_{k=1}^{n_s} \|\text{EMST} (\mathcal{P}_{\mathcal{S},k}\| = \omega(6n_s \cdot n_d \cdot \sqrt{\log n})$ . Thus,

$$\sum_{k=1}^{n_s} \|\mathrm{EMST}(\mathcal{U}_{\mathcal{S},k})\| = \Omega\left(\sum_{k=1}^{n_s} \|\mathrm{EMST}(\mathcal{P}_{\mathcal{S},k}\|)\right).$$

Combining with (7), we complete the proof.

- **Lemma 8.** The per-session multicast capacity for REN is of order  $O(\frac{\sqrt{n}}{n_s\sqrt{n_d}})$  when  $n_d = o(\frac{n}{\log n})$ .
- **Proof.** For each multicast tree  $\mathcal{T}_{\mathcal{S},k}$ , denote the number of cells in  $\mathbb{W}(\sqrt{n}, c)$  used by it as  $N(\mathcal{T}_{\mathcal{S},k}, \sqrt{n}, c)$ . According to Lemma 2, it holds that

$$\sum_{k=1}^{n_s} N(\mathcal{T}_{\mathcal{S},k}, \sqrt{n}, c) = \Omega\left(\sum_{k=1}^{n_s} \|\mathrm{EMST}(\mathcal{M}_{\mathcal{S},k})\|\right).$$
(8)

*Case 1*: When  $n_d : (1, n/\log n)$ .

Combining Lemma 7 with (8), we obtain that  $\sum_{k=1}^{n_s} N (\mathcal{T}_{\mathcal{S},k}, \sqrt{n}, c) = \Omega(n_s \sqrt{n_d n})$  when  $n_d = o(\frac{n}{\log n})$ .

By pigeonhole principle, there is at least one cell that will be used by at least  $\Omega(\frac{n_s\sqrt{n_d}}{\sqrt{n}})$  sessions. By Lemma 6, the total throughput capacity of any cell in  $W(\sqrt{n}, c)$  is of order O(1). Thus, under any strategy, due to the congestion in some cells, the multicast throughput is at most of order  $O(\frac{\sqrt{n}}{n_s\sqrt{n_d}})$ .

Case 2: When  $n_d = \Theta(1)$ .

The problem degenerates into the case of unicast sessions. From the result in [21], the per-session unicast capacity for REN is of order  $O(\frac{\sqrt{n}}{n_s})$ , i.e.,  $O(\frac{\sqrt{n}}{n_s\sqrt{n_d}})$  for  $n_d = \Theta(1)$ .

Combining two cases, we complete the proof.  $\Box$ 

Based on Lemmas 5 and 8, we obtain Theorem 4 by performing some simple algebraic manipulations.

**Theorem 4.** The per-session multicast capacity for random extended networks is of order

$$\begin{cases} O\left(\frac{\sqrt{n}}{n_s\sqrt{n_d}}\right) & \text{when} \quad n_d: \left[1, \frac{n}{(\log n)^a}\right], \\ O\left(\frac{n}{n_sn_d} \cdot (\log n)^{-\frac{\alpha}{2}}\right) & \text{when} \quad n_d: \left[\frac{n}{(\log n)^a}, n\right]. \end{cases}$$

By letting  $n_s = \Theta(n)$ , we get Theorem 1.

#### 6 LOWER BOUNDS OF MULTICAST CAPACITY

We derive the lower bounds on multicast capacity for REN by proposing two multicast strategies, denoted by  $\mathcal{F}$  and  $\mathcal{S}$ , respectively. Our multicast strategies are cell-based, then we first recall a new notion called *scheme lattice* [28] for succinctness of the description.

**Definition 7 (Scheme Lattice).** Divide a square deployment region  $\mathcal{A}(a^2) = [0, a]^2$  into a lattice consisting of square cells of side length g, we call the lattice scheme lattice and denote it by  $\mathbb{L}(a, g, \theta)$ , where  $\theta \in [0, \frac{\pi}{4}]$  is the minimum angle between the sides of the deployment region and produced cells.

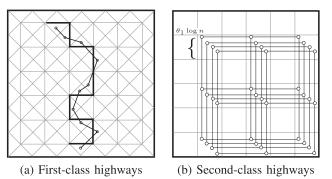


Fig. 2. (a) The bold polygonal line represents an *open* path consisting of open edges. A vertical *first-class highway* is illustrated by a polygonal line whose inflexions are called *first-class stations*. (b) The bold lines connecting the nodes, called *second-class stations*, represent the second-class highways.

# 6.1 Highways System

The highway system consists of highways of two levels. The first are the *first-class highways* (FHs), indeed the *highways* in [20]. The second are the *second-class highways* (SHs) that are built without using percolation theory.

#### 6.1.1 First-Class Highways

We recall the construction of FHs based on percolation theory [20], and introduce the transmission scheduling by which each FH can sustain a rate of constant order.

Construction of FHs. The FHs are built based on the scheme lattice  $\mathbb{L}(\sqrt{n}, c, \frac{\pi}{4})$ , as depicted in Fig. 2a. Then, there are  $m^2$  cells in  $\mathbb{L}(\sqrt{n}, c, \frac{\pi}{4})$ , where  $m = \left[\sqrt{n}/\sqrt{2c}\right]$  (we can adjust the value of c such that  $\sqrt{n}/\sqrt{2}c$  is an integer). Let  $N(\mathcal{C}_i)$  denote the number of Poisson points inside cell  $C_i$ , which is a Poisson random variable with mean  $c^2$ . For all *i*, the probability that a square  $C_i$  contains at least one Poisson point ( $N(C_i) \ge 1$ ) is  $p \equiv 1 - e^{-c^2}$ . We say a square is open if it contains at least one point, and closed otherwise. Then, any square is open with probability *p*, independently from each other. Based on  $\mathbb{IL}(\sqrt{n}, c, \frac{\pi}{4})$ , we draw a horizontal edge across half of the squares, and a vertical edge across the others, to obtain a scheme lattice  $\mathbb{L}(\sqrt{n}, \sqrt{2c}, 0)$ , as shown in Fig. 2a. We say a given edge  $\hbar$  in  $\mathbb{L}(\sqrt{n}, \sqrt{2}c, 0)$  is *open* if the cell in  $\mathbb{L}(\sqrt{n}, c, \frac{\pi}{4})$ , crossed by  $\hbar$ , is *open*, and call a path comprised of edges in  $\mathbb{L}(\sqrt{n}, \sqrt{2}c, 0)$  open if it contains only open edges. Based on an open path connecting the left side of  $\mathcal{A}(n)$  with its right side (or connecting the upper side of  $\mathcal{A}(n)$  with its bottom side), as illustrated in Fig. 2a, choose a node from each cell in  $\mathbb{L}(\sqrt{n}, c, \frac{\pi}{4})$  corresponding to the open edges of the open path, and connect a pair of nodes from two adjacent cells, we finally obtain a crossing path. We call those crossing paths FHs.

**Density of FHs.** For a given  $\kappa > 0$ , partition the scheme lattice  $\mathbb{L}(\sqrt{n}, c, \frac{\pi}{4})$  into horizontal (or vertical) rectangle slabs of size  $m \times (\kappa \log m - \epsilon_m)$  (or  $(\kappa \log m - \epsilon_m) \times m$ ), denoted by  $\mathcal{R}_i^h$  (or  $\mathcal{R}_i^v$ ). Denote the number of disjoint horizontal (or vertical) FHs within  $\mathcal{R}_i^h$  (or  $\mathcal{R}_i^v$ ) by  $N_i^h$  (or  $N_i^v$ ). It holds that

**Lemma 9 ([20]).** For every  $\kappa$  and  $p \in (5/6, 1)$  satisfying  $2 + \kappa \log(6(1-p)) < 0$ , there exists a  $\delta = \delta(\kappa, p)$  such that

TABLE 1 Notations for FHs

Notation	Meaning	
$\mathcal{R}^h_i$	<i>i</i> -th horizontal <i>slab</i> of size $m \times (\kappa \log m - \epsilon_m)$	
$\mathcal{R}_i^v$	<i>i</i> -th vertical <i>slab</i> of size $(\kappa \log m - \epsilon_m) \times m$	
$\mathbb{R}^h$ (or $\mathbb{R}^v$ )	the set of all horizontal (or vertical) slabs	
$\mathcal{S}^h_j$	<i>j</i> -th horizontal <i>slice</i> of size $m \times \frac{\kappa \log m - \varepsilon_m}{\delta \log m}$	
$\mathcal{S}_j^v$	<i>j</i> -th vertical <i>slice</i> of size $\frac{\kappa \log m - \varepsilon_m}{\delta \log m} \times m$	
$\mathbb{S}^h$ (or $\mathbb{S}^v$ )	the set of all horizontal (or vertical) slices	
$\mathfrak{h}^h_k$ (or $\mathfrak{h}^v_k)$	k-th horizontal (or vertical) FH	
$\mathbb{H}^h$ (or $\mathbb{H}^v$ )	the set of all horizontal (or vertical) FHs	
$\mathbf{g}^h{:}\mathbb{S}^h \to \mathbb{H}^h$	a bijection from horizontal slices to horizontal FHs	
$\mathbf{g}^v {:} \mathbb{S}^v \to \mathbb{H}^v$	a bijection from vertical slices to vertical FHs	
$\mathbf{f}^h:\mathcal{V}\to\mathbb{H}^h$	a function from nodes to horizontal FHs	
$\mathbf{f}^v:\mathcal{V} o\mathbb{H}^v$	a function from nodes to vertical FHs	
$\psi^h:\mathbb{H}^h\to\mathbb{R}^h$	a function from horizontal FHs to horizontal slabs.	
$\psi^v:\mathbb{H}^v\to\mathbb{R}^v$	a function from vertical FHs to vertical slabs.	

$$\lim_{m \to \infty} \Pr(N^h \ge \delta \log m) = 1, \lim_{m \to \infty} \Pr(N^v \ge \delta \log m) = 1,$$

where  $N^h = \min_i N_i^h$  and  $N^v = \min_i N_i^v$ .

**Notations for FHs.** To simplify the description, we assume that there are exactly  $\delta \log m$  horizontal (or vertical) FHs in each horizontal (or vertical) slab, which does not change the results in order sense. According to Lemma 9, we can further divide every slab into  $\delta \log m$  slices of size  $l \times \sqrt{n}$ , where  $l = \frac{(\kappa \log m - \varepsilon_m)}{\delta \log m}$ . Hence, we can define the mapping among the slabs, slices, and FHs. Please see the details in Table 1. The following are some remarks:

- 1. Any slice can and only can project to an FH contained by the slab that posses the slice, which ensures that the distance from any points in the slice to the corresponding highway is at most of  $\kappa \log m \varepsilon_m$ .
- 2. For a node v and horizontal slice  $S_i^h \in \mathbb{S}^h$  (or vertical slice  $S_i^v \in \mathbb{S}^v$ ), if v is located in  $S_i^h$  (or  $S_i^v$ ), then  $\mathbf{f}_i^h(v) = \mathbf{g}^h(S_i^h)$  (or  $\mathbf{f}^v(v) = \mathbf{g}^v(S_i^v)$ ).
- 3.  $\psi^h(\mathbf{h}_k^h)$  (or  $\psi^v(\mathbf{h}_k^v)$ ) denotes the horizontal (or vertical) slab completely containing the horizontal (or vertical) FH  $\mathbf{h}_k$  (or  $\mathbf{h}_k^v$ ).

**Transmission scheduling for FHs.** To schedule the FHs, we use a 9-TDMA scheduling scheme based on the scheme lattice  $\mathbb{L}(\sqrt{n}, c, \frac{\pi}{4})$  by letting K = 3 and d = 1 in Fig. 4 of [20]. According to Theorem 3 in [20], all FHs can sustain w.h.p. the rate of order  $\Omega(1)$ .

# 6.1.2 Second-Class Highways

We build the SHs and design the transmission scheduling to achieve the rate of order  $\Omega((\log n)^{-\frac{\alpha}{2}})$  along each SH.

**Construction of SHs.** The SHs are constructed based on the scheme lattice  $\mathbb{IL}(\sqrt{n}, \sigma\sqrt{\log n} - \epsilon_n, 0)$ , as depicted in

Fig. 2b, where  $\sigma > 0$  is a constant, and we choose  $\epsilon_n > 0$  as the smallest value such that  $\sqrt{n}/(\sigma\sqrt{\log n} - \epsilon_n)$  is an integer. It is obvious that  $\epsilon_n = o(1)$ . Then, there are  $n/(\sigma\sqrt{\log n} - \epsilon_n)^2$  cells. Let  $N(\overline{C}_j)$  be the number of Poisson nodes inside a cell  $\overline{C}_j$ , which is a Poisson random variable with mean  $(\sigma\sqrt{\log n} - \epsilon_n)^2$ . Furthermore, we define the uniform lower bound of  $N(\overline{C}_j)$  as  $N_{\overline{C}}$ .

To ensure the feasibility of the method to construct SHs, we give the following lemma:

- **Lemma 10.** For any  $\varrho, \varrho > 1 + \log \varrho$ , and  $\sigma, \sigma^2 \ge \frac{4\varrho}{(2\varrho \log \varrho 1)}$ , each cell in  $\mathbb{L}(\sqrt{n}, \sigma\sqrt{\log n} \epsilon_n, 0)$  contains w.h.p. no less than  $\theta_1 \log n$  nodes, where  $\theta_1$  is a constant with  $\theta_1 = \frac{\sigma^2}{2\varrho}$ .
- **Proof.** Since  $(\sigma\sqrt{\log n} \epsilon_n)^2 > \frac{1}{2}\sigma^2 \log n$ , as  $n \to \infty$ , according to Lemma B in the appendices, which can be found on the Computer Society Digital Library at http://doi. ieeecomputersociety.org/10.1109/TC.2011.63, and *union bounds*, we have

$$\Pr\left(N_{\bar{\mathcal{C}}} \leq \frac{\sigma^2 \cdot \log n}{2\varrho}\right) \leq \frac{2n}{\sigma^2 \cdot \log n} \Pr\left(N(\bar{\mathcal{C}}_j) \leq \frac{\sigma^2 \cdot \log n}{2\varrho}\right)$$
$$\leq \frac{2n}{\sigma^2 \cdot \log n} \frac{n^{\frac{\sigma^2}{2\varrho}}}{n^{\frac{\sigma^2}{2}}} \cdot n^{\frac{\sigma^2 \cdot \log \rho}{2\varrho}} = \frac{2}{\sigma^2 \cdot \log n \cdot n^{\frac{\sigma^2}{2} - 1 - \frac{(1 + \log \rho)\sigma^2}{2\varrho}}}.$$

Thus, when we choose  $\rho$  with  $\rho > 1 + \log \rho$  and  $\sigma$  with  $\sigma^2 \ge \frac{2\rho}{\rho - (1 + \log \rho)}$ , it holds that  $\Pr(N_{\overline{c}} \le \frac{\sigma^2 \cdot \log n}{2\rho}) \to 0$ .  $\Box$ 

We call each row (or column) of  $\mathbb{L}(\sqrt{n}, \sigma\sqrt{\log n} - \epsilon_n, 0)$ row-slab (or column-slab), denoted by  $\overline{\mathcal{R}}_i^h$  (or  $\overline{\mathcal{R}}_i^v$ ). In each row-slab (or column-slab), we give each cell an order number, e.g., increasing from top to bottom (or from left to right), and call the cells with odd (or even) order number odd-order (or even-order) cells. We construct the horizontal SHs in  $\overline{\mathcal{R}}_i^h$  by the following operations: First, for  $\sqrt{n}/(\sigma\sqrt{\log n} - \epsilon_n)$  cells in  $\overline{\mathcal{R}}_i^h$ , choose one node from each cell. Second, connect the selected nodes from consecutive odd-order cells to derive a path called horizontal odd SH; connect the nodes from consecutive even-order cells to derive a horizontal even SH. Similarly, we can construct the vertical odd SH and even SH.

**Density of SHs.** We say two SHs are disjoint if they do not share a common node. Next, we consider the density of SHs, that is, the number of the disjoint SHs in unit area. Denote the number of disjoint SHs within a row-slab  $\bar{\mathcal{R}}_i^h$  (or column-slab  $\bar{\mathcal{R}}_i^v$ ) by  $\bar{N}_i^h$  (or  $\bar{N}_i^v$ ). Let  $\bar{N}^h = \inf \bar{N}_i^h$  and  $\bar{N}^v = \inf \bar{N}_i^v$ . According to Lemma 10, each cell in  $\mathbb{IL}(\sqrt{n}, \sigma\sqrt{\log n} - \epsilon_n, 0)$  contains w.h.p. at least  $\theta_1 \log n$  nodes. Since the SHs include odd SHs and even SHs, the following lemma clearly holds:

**Lemma 11.** For any 
$$\varrho, \varrho > 1 + \log \varrho$$
 and  $\sigma, \sigma^2 \ge \frac{4\varrho}{(2\varrho - \log \varrho - 1)}$ , there exists a constant  $\theta_1 = \frac{\sigma^2}{2\varrho}$  such that

$$\lim_{n \to \infty} \Pr(\bar{N}^h \ge 2\theta_1 \log n) = 1; \ \lim_{n \to \infty} \Pr(\bar{N}^v \ge 2\theta_1 \log n) = 1.$$

**Notations for SHs.** For simplicity, we assume that there are exactly  $2\theta_1 \log n$  horizontal SHs in each  $\bar{\mathcal{R}}_j^h$  (or  $\bar{\mathcal{R}}_j^v$ ), including  $\theta_1 \log n$  odd horizontal SHs and  $\theta_1 \log n$  even horizontal SHs, without changing the results in order sense. According to Lemma 11, we can further divide every row-slab  $\bar{\mathcal{R}}_j^h$  into  $2\theta_1 \log n$  slices of width  $\bar{l}$  and length  $\sqrt{n}$ , where  $\bar{l} = \sigma/(2\theta_1\sqrt{\log n})$ . We call these produced slices *row-slices*.

TABLE 2 Notations for SHs

Notation	Meaning	
$\bar{\mathcal{R}}^h_i$	<i>i</i> -th <i>row-slab</i> of area $\sqrt{n} \times (\sigma \sqrt{\log n} - \epsilon_n)$	
$\bar{\mathcal{R}}^v_i$	<i>i</i> -th column-slab of area $(\sigma \sqrt{\log n} - \epsilon_n) \times \sqrt{n}$	
$\overline{\mathbb{R}}^h$ (or $\overline{\mathbb{R}}^v$ )	the set of all row-slabs (or column-slabs)	
$\bar{\mathcal{S}}^h_j$	<i>j</i> -th row-slice of area $\sqrt{n} \times (\sigma/(2\theta_1\sqrt{\log n}))$	
$\bar{\mathcal{S}}^v_j$	<i>j</i> -th column-slice of area $(\sigma/(2\theta_1\sqrt{\log n})) \times \sqrt{n}$	
$\bar{\mathbb{S}}^h$ (or $\bar{\mathbb{S}}^v$ )	the set of all all row-slices (or column-slices)	
$\overline{\mathfrak{h}}_k^h$ (or $\overline{\mathfrak{h}}_k^v$ )	k-th horizontal (or vertical) SH	
$\overline{\mathbb{H}}^h$ (or $\overline{\mathbb{H}}^v$ )	the set of all horizontal (or vertical) SHs	
$\bar{\mathbf{g}}^h: \bar{\mathbb{S}}^h \to \bar{\mathbb{H}}^h$	a bijection from row-slices to horizontal SHs	
$\bar{\mathbf{g}}^v : \bar{\mathbb{S}}^v \to \bar{\mathbb{H}}^v$	a bijection from column-slices to vertical SHs	
$\overline{\mathbf{f}}^h:\mathcal{V}\to \overline{\mathbb{H}}^h$	a function from nodes to horizontal SHs	
$\overline{\mathbf{f}}^v:\mathcal{V}\to\bar{\mathbb{H}}^v$	a function from nodes to vertical SHs	

Then, we can define the mappings among the row-slab, column-slab, row-slice, column-slice, and SHs. Please see the details in Table 2. The following remarks are made:

- Any slice can and only can project to the SH in the slab containing it, which ensures the distance from any nodes to the corresponding SH is at most of σ√log n.
- For a node *v* and row-slice  $\bar{S}_i^h \in \bar{S}^h$ , if *v* is located in  $\bar{S}_i^h$ , then  $\bar{\mathbf{f}}^h(v) = \bar{\mathbf{g}}^h(\bar{S}_i^h)$ .

Second-class transmission scheduling. We adopt a 16-TDMA scheme to schedule the transmissions along the SHs. The main technique called *parallel scheduling* here is described as following: Instead of scheduling only one link in each activated cell in each time slot, we consider scheduling a set of links initiating from the same cell together. Specially, we divide time into a sequence of 16 successive slots. In each time slot, we consider disjoint sets of cells in  $\mathbb{L}(\sqrt{n}, \sigma \sqrt{\log n} \epsilon_n, 0$ ) that are allowed to be activated simultaneously, as depicted in Fig. 3. Note that if a cell is activated,  $2\theta_1 \log n$  links that initiate from this cell can transmit simultaneously. Obviously, compared with scheduling only one link in each cell, this modification increases the total rate by order of  $\Theta(\log n)$  if the total interference is still bounded. So can we prove that the total interference is still bounded? Fortunately, the proof of the following lemma gives us a positive answer. We further prove that, the rate of any SH is of order  $\Omega((\log n)^{-\frac{n}{2}})$ . It is easy to see that the length of every hop in the SHs is at most of  $\sqrt{10} \cdot (\sigma \sqrt{\log n} - \epsilon_n)$  and at least of  $\sigma \sqrt{\log n} - \epsilon_n$ .

- **Lemma 12.** Along each SH, the rate can be sustained of order  $\Omega((\log n)^{-\frac{\alpha}{2}})$ .
- **Proof.** For any link along the SHs in any time slot, since its length is at least of  $\sigma \sqrt{\log n} \epsilon_n$ , the sum of interferences to the receivers is bounded by

Ì

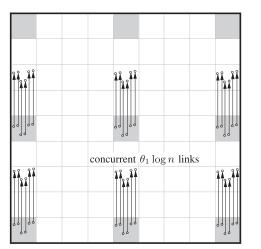


Fig. 3. Second-class transmission scheduling. Gray squares can be scheduled simultaneously. In any time slot, there are  $\Theta(\log n)$  concurrent links initiating from every activated cell.

$$\begin{split} I(n) &\leq P \cdot (\theta_1 \log n - 1) \cdot \ell \left( \sigma \sqrt{\log n} - \epsilon_n \right), \\ &+ \sum_{i=1}^n 8i P(\theta_1 \log n) \cdot \ell \left( (4i - 3) \cdot \left( \sigma \sqrt{\log n} - \epsilon_n \right) \right), \\ &\leq 2^\alpha \cdot P \theta_1 \sigma^{-\alpha} (\log n)^{1 - \frac{\alpha}{2}} \cdot \left( 1 + \lim_{n \to \infty} \sum_{i=1}^n \frac{8i}{(4i - 3)^\alpha} \right). \end{split}$$

The latest limitation obviously converges to a constant when  $\alpha > 2$ . On the other hand, since the length of the link is at most of  $\sqrt{10} \cdot (\sigma \sqrt{\log n} - \epsilon_n)$ , the signal strength at the receiver can be bounded by

$$S(n) \ge P \cdot \ell \cdot \left(\sqrt{10} \left(\sigma \sqrt{\log n} - \epsilon_n\right)\right)$$
$$\ge P \cdot 10^{-\frac{\alpha}{2}} \sigma^{-\alpha} (\log n)^{-\frac{\alpha}{2}}.$$

Then, the achievable rate along the SH is at least of

$$R(n) = \frac{1}{16} \cdot B \cdot \log_2\left(1 + \frac{S(n)}{N_0 + I(n)}\right).$$

Since  $\alpha > 2$  and  $N_0 > 0$ , we have  $\frac{S(n)}{N_0 + I(n)} \to 0$ , as  $n \to \infty$ . Hence,  $R(n) = \Omega((\log n)^{-\frac{\alpha}{2}})$ .

#### 6.2 Multicast Strategy Based on FHs and SHs: $\mathcal{F}$

Let  $\mathcal{F}$  denote the multicast strategy based on FHs and SHs,  $\mathcal{F}^r$  and  $\mathcal{F}^t$  denote its routing and transmission scheduling schemes, respectively.

# 6.2.1 Routing Scheme $\mathcal{F}^r$

For a multicast session  $\mathcal{M}_{\mathcal{S},k}(k \in [1, n_s])$  with the spanning set  $\mathcal{U}_{\mathcal{S},k}$ , we first construct an EST for  $\mathcal{M}_{\mathcal{S},k}$ , denoted by  $\mathrm{EST}(\mathcal{U}_{\mathcal{S},k})$  or  $\mathrm{EST}(\mathcal{M}_{\mathcal{S},k})$ , by using a similar method to that in [12]. We call the nodes on FHs *first-class stations*, and call the nodes on SHs *second-class stations*. Please see the illustrations in Fig. 2. Based on  $\mathrm{EST}(\mathcal{U}_{\mathcal{S},k})$ , we propose Algorithm 1 to construct the multicast routing tree  $\mathcal{T}(\mathcal{U}_{\mathcal{S},k})$ .

**Algorithm 1.** Multicast Routing Scheme  $\mathcal{F}^r$ **Input:** The multicast session  $\mathcal{M}_{\mathcal{S},k}$  and  $\text{EST}(\mathcal{U}_{\mathcal{S},k})$ .

- **Output:** A multicast routing tree  $T(U_{S,k})$ .
- For each link v<sub>i</sub> → v<sub>j</sub> of EST(U<sub>S,k</sub>), implement the following substeps to realize the routing from v<sub>i</sub> to v<sub>j</sub>. (Please See the illustration in Fig. 4)

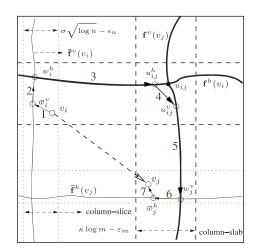


Fig. 4. Routing of communication-pairs  $v_i \rightarrow v_j$ . Two bold solid curves represent the FH  $\mathbf{f}^h(v_i)$  and FH  $\mathbf{f}^v(v_j)$ . Two thin solid curves represent the SH  $\mathbf{f}^v(v_i)$  and SH  $\mathbf{f}^h(v_j)$ .

(1) By a single long hop,  $v_i$  drains the packets into the vertical SH  $\mathbf{f}^v(v_i)$  via a node  $\bar{w}_i^v$  that is the closest second-class station in  $\mathbf{f}^v(v_i)$  to  $v_i$  with the distance of  $|v_i \bar{w}_i^v| = \Theta(\sqrt{\log n})$ .

(2) Along the vertical SH  $\bar{\mathbf{f}}^v(v_i)$ , the packets are drained into the horizontal FH  $\mathbf{f}^h(v_i)$  via  $w_i^h$  that is the closest first-class station to the intersection of  $\bar{\mathbf{f}}^v(v_i)$  and  $\mathbf{f}^h(v_i)$ . (3) The packets are transported along  $\mathbf{f}^h(v_i)$  to  $u_{ij}^h$  that is the closest station on  $\mathbf{f}^h(v_i)$  to  $u_{ij}$ , where  $u_{ij}$  denotes the intersection of  $\mathbf{f}^h(v_i)$  and  $\mathbf{f}^v(v_j)$ .

(4) By a single short hop, the packets are transmitted from  $u_{ij}^h$  to  $u_{ij}^v$  that is the closest station on  $\mathbf{f}^v(v_j)$  to  $u_{ij}$ . (5) The packets are transported along  $\mathbf{f}^h(v_i)$  to  $w_j^v$  that is the closest first-class station to the intersection of the horizontal SH  $\overline{\mathbf{f}}^h(v_j)$  and the vertical FH  $\mathbf{f}^v(v_j)$ . (6) Along the horizontal SH  $\overline{\mathbf{f}}^h(v_j)$ , the packets are delivered to  $\overline{w}_j^h$  that is the closest second-class station in  $\overline{\mathbf{f}}^h(v_j)$  to  $v_j$  with the distance of  $|v_j\overline{w}_j^h| = \Theta(\sqrt{\log n})$ . (7) By a single long hop,  $\overline{w}_j^h$  delivers the packets to  $v_j$ .

- Consider the next link of EST(U<sub>S,k</sub>) (go to step 1), until all the links in EST(U<sub>S,k</sub>) are checked.
- 3: For the resulted graph, we merge the same edges (hops), and remove those circles which have no impact on the connectivity of the communications for EST(U<sub>S,k</sub>); we finally obtain the multicast routing tree T(U<sub>S,k</sub>).

#### 6.2.2 Transmission Scheduling Scheme $\mathcal{F}^t$

During the realization of routing between each communication pairs in the EST, say  $v_i \rightarrow v_j$ , there are seven phases for a packet from  $v_i$  to  $v_j$ , corresponding to seven substeps of Step 1 in Algorithm 1. Please see the illustration in Fig. 4.

Throughout all seven phases, there are two types of links in terms of hop length. The first are the short links, along the FHs, of the length O(1), we call them *first-class links*. The links in Phases 3, 4, and 5 are the first-class links. The second are the longer links of length  $\Theta(\sqrt{\log n})$ , we call them *second-class links*. The links in Phases 1, 2 and Phases 6, 7 are the second-class links. Divide the time into two disjoint parts, and call them *first-class phase* and *second-class phase*, in which we schedule, respectively, the first-class links and second-class links.

#### 6.3 Multicast Throughput under Strategy $\mathcal{F}$

For the first-class phase consisting of Phases 3, 4, and 5, the links in Phase 4 have no difference from those in Phases 3 and 5. Thus, we do not analyze them individually, while we regard Phases 3, 4, and 5 as a single phase called *Phase*-(3; 4; 5). Then, we propose Lemma 13 for this phase.

**Lemma 13.** During Phase-(3; 4; 5), the per-session throughput can be achieved of order

$$\Lambda_{3;4;5} = \begin{cases} \Omega\left(\frac{1}{n_s} \cdot \frac{n}{Q_{3;4;5}}\right) & \text{when} \quad n_s = \left[\frac{n \cdot \log n}{Q_{3;4;5}}, n\right],\\ \Omega(1/\log n) & \text{when} \quad n_s = (1, \frac{n \cdot \log n}{Q_{3;4;5}}], \end{cases}$$

where

$$Q_{3;4;5} = \begin{cases} \Theta(\sqrt{n_d n}) & \text{when} \quad n_d : \left[1, \frac{n}{(\log n)^2}\right], \\ \Theta(n_d \log n) & \text{when} \quad n_d : \left[\frac{n}{(\log n)^2}, \frac{n}{\log n}\right], \\ \Theta(n) & \text{when} \quad n_d : [n/\log n, n]. \end{cases}$$
(9)

Subsequently, we consider Phases 2 and 6.

**Lemma 14.** In Phase 2, the per-session throughput can be achieved of order

$$\Lambda_2 = \begin{cases} \Omega\left(\frac{R_2}{n_s} \cdot \frac{n}{Q_2}\right) & \text{when} \quad n_s = \left[\frac{n}{Q_2} \cdot \log n, n\right],\\ \Omega(R_2/\log n) & \text{when} \quad n_s = (1, \frac{n}{Q_2} \cdot \log n], \end{cases}$$
(10)

where  $R_2 = \Omega((\log n)^{-\frac{\alpha}{2}}), Q_2 = \min_{\text{order}} \{n_d \sqrt{\log n}, n\}.$ 

By a similar procedure to the proof of Lemma 14, we can get the following result for Phase 6.

**Lemma 15.** In Phase 6, the per-session multicast throughput can be achieved of the same order as in Phase 2.

During Phases 1 and 7, like Phases 2 and 6, we also use a 16-TDMA scheme to schedule the links of length  $\Theta(\sqrt{\log n})$  in parallel, by which we can ensure that every link achieves the rate of order  $\Omega((\log n)^{-\frac{\alpha}{2}})$ . On the other hand, there is no relay burden on the nodes in Phases 1 and 7 due to the single-hop pattern, thus, it is easy to obtain the following result:

Lemma 16.  $\min_{\text{order}} \{\Lambda_1, \Lambda_7\} = \Omega(\max_{\text{order}} \{\Lambda_2, \Lambda_6\}).$ 

Combining Lemmas 13, 14, 15, and 16, we obtain the following result according to Lemma 4.

**Theorem 5.** By using the multicast strategy  $\mathcal{F}$ , the per-session multicast throughput is achieved of order

When  $n_d = O(n/\sqrt{\log n})$ ,

$$\begin{cases} \Omega\left(\frac{1}{(\log n)^{1+\frac{n}{2}}}\right), & \text{when } n_s: \left(1, \frac{n\log n}{\Gamma}\right], \\ \Omega\left(\min_{\text{order}}\left\{\frac{n}{n_s\Gamma}, \frac{1}{(\log n)^{1+\frac{n}{2}}}\right\}\right), & \text{when } n_s: \left[\frac{n\log n}{\Gamma}, \frac{n\sqrt{\log n}}{n_d}\right], \\ \Omega\left(\min_{\text{order}}\left\{\frac{n}{n_s\Gamma}, \frac{n}{n_sn_d(\log n)^{\frac{n+1}{2}}}\right\}\right), & \text{when } n_s: \left[\frac{n\sqrt{\log n}}{n_d}, n\right], \\ When \; n_d = \Omega(n/\sqrt{\log n}), \end{cases}$$

$$\begin{cases} \Omega\left(\frac{n}{n_s n_d (\log n)^{\frac{\alpha+1}{2}}}\right), & \text{when } n_s : (1, n\sqrt{\log n}/n_d], \\ \Omega\left(\frac{1}{(\log n)^{1+\frac{\alpha}{2}}}\right), & \text{when } n_s : [n\sqrt{\log n}/n_d, n], \end{cases}$$

where  $\Gamma := Q_{3:4:5}$  is defined in (9).

#### 6.4 Multicast Strategy Based on Only SHs: S

Now, we devise another multicast strategy, denoted by S, which is only based on the SHs. The routing scheme is denoted by  $S^r$ , and is described in Algorithm 2. For the transmission scheduling, denoted by  $S^t$ , we only need to implement the second-class transmission scheduling since no other types of links exist. It can be shown that if the bottleneck of  $\mathcal{F}^r$  lies in its second-class phase, the multicast throughput under S is not less than that under  $\mathcal{F}$ . Specifically, we have

Algorithm 2. Multicast Routing Scheme  $S^r$ Input: The multicast session  $\mathcal{M}_{S,k}$  and  $EST(\mathcal{U}_{S,k})$ .

- **Output:** A multicast routing tree  $T(U_{S,k})$ .
  - For each link v<sub>i</sub> → v<sub>j</sub> of EST(U<sub>S,k</sub>), implement the following substeps to realize the routing v<sub>i</sub> → v<sub>j</sub>.
     (1) By a single hop, v<sub>i</sub> drains the packets into the vertical SH f<sup>v</sup>(v<sub>i</sub>) via w<sup>v</sup><sub>i</sub> that is the closest second-class station to v<sub>i</sub> on f<sup>v</sup>(v<sub>i</sub>) with the distance of |v<sub>i</sub>w<sup>v</sup><sub>i</sub>| = Θ(√log n)).

(2) The packets are transported along  $\bar{\mathbf{f}}^v(v_i)$  to  $\bar{u}_{ij}^v$  that is the closest second-class station on  $\bar{\mathbf{f}}^v(v_i)$  to  $\bar{u}_{ij}$ , where  $\bar{u}_{ij}$ denotes the intersection of  $\bar{\mathbf{f}}^v(v_i)$  and  $\bar{\mathbf{f}}^h(v_j)$ ;

(3) By a single hop, the packets are transmitted from  $\bar{u}_{ij}^v$  to  $\bar{u}_{ij}^h$  that is the closest station on  $\bar{\mathbf{f}}^h(v_j)$  to  $\bar{u}_{ij}$ .

- (4) The packets are transported along horizontal SH **f**<sup>h</sup>(v<sub>j</sub>) to w
  <sup>h</sup><sub>j</sub> that is the closest second-class station to v<sub>j</sub> on **f**<sup>h</sup>(v<sub>j</sub>) with the distance of |v<sub>j</sub>w
  <sup>h</sup><sub>j</sub>| = Θ(√log n).
  (5) By a single hop, w
  <sup>h</sup><sub>j</sub> delivers the packets to v<sub>j</sub>.
- Consider the next link of EST(U<sub>S,k</sub>) (go to step 1), until all the links in EST(U<sub>S,k</sub>) are checked.
- Use the same method as step 3 of *F<sup>r</sup>* to obtain the final multicast routing tree *T̄*(*U*<sub>S,k</sub>).

**Theorem 6.** By using the multicast strategy S, the per-session multicast throughput is achieved of order

$$\begin{cases} \Omega\left(\frac{n}{(\log n)^{\frac{\alpha}{2}}n_s\cdot\bar{Q}}\right), & when \quad n_s = \Omega\left(\frac{n\cdot\log n}{Q}\right), \\ \Omega\left(1/(\log n)^{1+\frac{\alpha}{2}}\right), & when \quad n_s = O\left(\frac{n\cdot\log n}{Q}\right), \end{cases}$$

$$where \ \bar{Q} = \begin{cases} \Theta\left(\sqrt{\frac{n_d n}{\log n}}\right), & when \quad n_d = O\left(\frac{n}{\log n}\right), \\ \Theta(n_d), & when \quad n_d = \Omega\left(\frac{n}{\log n}\right). \end{cases}$$

**Proof.** The throughputs during Phases 1 and 5 are not less than those during other phases, implying that the bottleneck of the entire routing lies on SHs. According to Lemma 12, the rate of each SH can be achieved of order  $\Omega((\log n)^{-\frac{n}{2}})$ . On the other hand, by using a similar procedure to the proof of Lemma 13, we can obtain that the burden of the second-class stations is w.h.p. at most of order

TABLE 3 Achievable Per-Session Multicast throughput for REN

Range of $n_d$	Better Strategy and Order of $\lambda(n)$		
$\left[1, \frac{n}{(\log n)^{1+\alpha}}\right]$	$\mathscr{F}: \left\{ \begin{array}{cc} (\log n)^{-1-\frac{\alpha}{2}} & \text{if } n_s : (1, \frac{\sqrt{n}}{\sqrt{n_d}} \cdot (\log n)^{1+\frac{\alpha}{2}}] \\ \\ \frac{\sqrt{n}}{n_s \sqrt{n_d}} & \text{if } n_s : [\frac{\sqrt{n}}{\sqrt{n_d}} \cdot (\log n)^{1+\frac{\alpha}{2}}, n] \end{array} \right.$		
	$\frac{\sqrt{n}}{n_s\sqrt{n_d}} \qquad \text{if } n_s : [\frac{\sqrt{n}}{\sqrt{n_d}} \cdot (\log n)^{1+\frac{\alpha}{2}}, n]$		
$\left[\frac{n}{(\log n)^{1+\alpha}}, \ \frac{n}{(\log n)^2}\right]$	$\mathscr{F}: \left\{ \begin{array}{cc} (\log n)^{-1-\frac{\alpha}{2}} & \text{if}  n_s: (1, \frac{n \cdot \sqrt{\log n}}{n_d}] \end{array} \right.$		
	$\frac{n}{n_s n_d (\log n)^{\frac{\alpha+1}{2}}}  \text{if}  n_s : [\frac{n \cdot \sqrt{\log n}}{n_d}, n]$		
[ <u>nn_]</u> ]	$\left(\log n\right)^{-1-\frac{\alpha}{2}} \qquad \text{if } n_s : \left(1, \frac{\sqrt{n} \cdot (\log n)^{\frac{3}{2}}}{\sqrt{n_d}}\right]$		
$\lfloor \frac{\log n}{(\log n)^2}, \frac{\log n}{\log n} \rfloor$	$\mathscr{F}: \begin{cases} (\log n)^{-1-\frac{\alpha}{2}} & \text{if } n_s : (1, \frac{n \cdot \sqrt{\log n}}{n_d}] \\ \frac{n}{n_s n_d (\log n)^{\frac{\alpha+1}{2}}} & \text{if } n_s : (1, \frac{n \cdot \sqrt{\log n}}{n_d}, n] \\ (\log n)^{-1-\frac{\alpha}{2}} & \text{if } n_s : (1, \frac{\sqrt{n} \cdot \sqrt{\log n}}{\sqrt{n_d}}, n] \\ \frac{\sqrt{n}}{n_s \sqrt{n_d} \cdot (\log n)^{\frac{\alpha-1}{2}}} & \text{if } n_s : (1, \frac{\sqrt{n} \cdot (\log n)^{\frac{3}{2}}}{\sqrt{n_d}}] \\ \frac{\sqrt{n}}{n_s \sqrt{n_d} \cdot (\log n)^{\frac{\alpha-1}{2}}} & \text{if } n_s : [\frac{\sqrt{n} \cdot (\log n)^{\frac{3}{2}}}{\sqrt{n_d}}, n] \end{cases}$		
$\left[\frac{n}{\log n}, n\right]$	$\mathscr{S}: \left\{ \begin{array}{rl} (\log n)^{-1-\frac{\alpha}{2}} & \text{if} & n_s : (1, \frac{n\log n}{n_d}) \\ \\ \frac{n}{n_s \cdot n_d \cdot (\log n)^{\frac{\alpha}{2}}} & \text{if} & n_s : [\frac{n\log n}{n_d}, n] \end{array} \right.$		
log n '	$\left  \begin{array}{c} \frac{n}{n_s \cdot n_d \cdot (\log n)^{\frac{\alpha}{2}}} & \text{if}  n_s : [\frac{n \log n}{n_d}, n] \end{array} \right $		

$$\begin{cases} O(n_s \bar{Q}/n), & \text{when} \quad n_s \bar{Q}/n = \Omega(\log n), \\ O(\log n), & \text{when} \quad n_s \bar{Q}/n = O(\log n). \end{cases}$$
(11)

with  $\overline{Q} = \min_{\text{order}} \{\sqrt{nn_d} / \sqrt{\log n} + n_d, n\}$ . Hence, we complete the proof.

**6.5 General Result for Random Extended Networks** Combining Theorems 5 and 6, we obtain the general result in Theorem 7.

**Theorem 7.** The per-session multicast throughput for random extended networks can be achieved of order  $\Omega(\lambda(n))$  as described in Table 3.

Theorem 2 can be obtained based on Theorem 7 by letting  $n_s = \Theta(n)$ .

As in [12], we design multicast routing schemes based on the construction of euclidean spanning trees. Note that this way of constructing the spanning tree is not symmetric, which leads that most paths will go through the center area of the network. Under such routing, some parts of the network will be under a relatively large load, therefore, those parts would become a bottleneck for the multicast sessions, called *local bottleneck*. In fact, in the derivation of Theorem 2, it is just this local bottleneck that limits the network throughput under our schemes, since we take the maximum load of any part of the network into account. Then, the existence of the local bottleneck makes our schemes look *nonoptimal*. While, combining with the upper bounds in Theorem 1, we obtain that our scheme is *optimal* (in order sense) in the regimes of  $n_d : [1, \frac{n}{(\log n)^{n+1}}]$  and  $n_d : [\frac{n}{\log n}, n]$ . This implies that in these regimes of  $n_d$ , the load at the local bottleneck is at most a constant times of that at other parts of the network. Furthermore, the local bottleneck issue should be fully studied in the future work. Designing a multicast scheme without the local bottleneck is a possible solution to close the remaining gap between the upper and lower bounds.

# 7 LITERATURE REVIEWS

In this section, we mainly review the *networking-theoretic* capacity scaling laws for random ad hoc network. We summarize the classifications of this issue in Table 4, and indicate the scope of a related work by a 3D coordinate (x, y, z) based on Table 4, where  $x \in \{U, B, M\}$ ,  $y \in \{D, E\}$ , and  $z \in \{O, Y, G\}$ . For instance, (U, E, G) denotes the persession unicast capacity for (REN) under (GCM).

In REN, there must be some links of length  $\omega(1)$  under any routing scheme in order to ensure the connectivity of network. For those links, when the ProM or PhyM is adopted, the rate will be set as a constant order if they can be scheduled, which is overoptimistic and unrealistic for power-constrained wireless networks. This can explain, why we hardly introduce the works on (x, E, z),  $x \in \{U, B, M\}$ , and  $z \in \{O, Y\}$ . Moreover, for RDN, the throughput under the GCM can be equivalently achieved under the ProM and PhyM, if multiple communication and interference radii (or the thresholds of SINR) are permitted under the ProM (or the PhyM). In the following review, we use *session patterns* as the main index:

# 7.1 Unicast Sessions

In the pioneering work of capacity scaling laws, Gupta and Kumar [2] showed that the order of **(U,D,O)** is  $\Theta(1/\sqrt{n \log n})$ ; and they derived the lower bound and upper bound of **(U,D,Y)** as  $\Omega(1/\sqrt{n \log n})$  and  $O(1/\sqrt{n})$ , respectively, leaving a gap between the upper and lower bounds of unicast capacity for RDN under PhyM.

Franceschetti et al. [20] proposed the hierarchical schemes based on *bond percolation model*, under which the lower bounds of **(U,D,G)** and **(U,E,G)** can be both achieved of order  $\Omega(1/\sqrt{n})$ ; later, Keshavarz-Haddad and Riedi [29] derived the upper bound of **(U,D,G)** as  $O(1/\sqrt{n})$ , Li et al. [21] proved that the upper bound of **(U,E,G)** is also of  $O(1/\sqrt{n})$ . Combining the works in [20], [21], [29], one can get that the unicast capacities for both RDN and REN under (GCM) are of order  $\Theta(1/\sqrt{n})$ .

# 7.2 Broadcast Sessions

According to [13], [30] done by Keshavarz-Haddad et al., and Tavli, respectively, the order of **(B,D,O)** is of  $\Theta(\frac{1}{n})$ .

TABLE 4 Networking-Theoretic Capacity Scaling Laws for Random Ad Hoc Networks

	Capacity of Session Patterns	Scaling Models (Density)	Communication Models
1	U: Unicast Capacity	D: Random Dense Networks (RDN)	O: Protocol Model (ProM)
2	B: Broadcast Capacity	E: Random Extended Networks (REN)	Y: Physical Model (PhyM)
3	M: Multicast Capacity		G: Gaussian Channel Model (GCM)

Keshavarz-Haddad and Riedi [31] analyzed the essential impact of topology and interference on the broadcast capacity under the PhyM and GCM. As a part of the contributions of [31], the (**B**,**D**,**Y**) and (**B**,**D**,**G**) are proved to be both of order  $\Theta(\frac{1}{n})$  when the bandwidth is of a constant order. For (B,E,G), Zheng [3] proved that the order is of  $\Theta(\frac{(\log n)^{-\frac{n}{2}}}{n}).$ 

#### 7.3 Multicast Sessions

Earlier, Jacquet and Rodolakis [32] showed that the upper bound of (M,D,O) is of  $O(1/\sqrt{n_d n \log n})$ . Shakkottai et al. [14] designed a novel multicast scheme called *comb*, by which the lower bound of (M,D,O) can be achieved of order  $\Omega(1/\sqrt{n_d n \log n})$  when the number of multicast sources, denoted by  $n_{s}$ , is  $n^{\varepsilon}$  for some  $\varepsilon > 0$ , and the number of destinations per multicast session, denoted by  $n_d$ , is  $n^{1-\varepsilon}$ . Li [12] proved that the order of (**M**,**D**,**O**) is of  $\Theta(1/\sqrt{n_d n \log n})$ when  $n_d = O(n/\log n)$ , and is of  $\Theta(1/n)$  when  $n_d =$  $\Omega(n/\log n)$ . By using a novel technique called *arena*, Keshavarz-Haddad and Riedi [19] proved all the upper bounds of (M,D,O), (M,D,Y), and (M,D,G) are of order  $O(\frac{1}{\sqrt{nn_d}})$  when

$$n_d: \left[1, \frac{n}{\left(\log n\right)^2}\right],$$

are of  $O(\frac{1}{n_d \log n})$  when

$$n_d:\left[rac{n}{\left(\log n
ight)^2},rac{n}{\log n}
ight]$$

and are of O(1/n) when  $n_d: [\frac{n}{\log n}, n]$ . Furthermore, they derived the lower bounds of  $(\mathbf{M}, \mathbf{D}, \mathbf{Y})$  and  $(\mathbf{M}, \mathbf{D}, \mathbf{G})$  are of order  $\Omega(\frac{1}{\sqrt{nn_d}})$  when  $n_d : [1, \frac{n}{(\log n)^3}]$ , are of  $\Omega(\frac{(\log n)^{-3/2}}{n_d})$  when  $n_d : [\frac{n}{(\log n)^3}, \frac{n}{(\log n)^2}]$ , are of

$$\Omega\left(\frac{1}{\sqrt{nn_d\log n}}\right)$$

when

$$n_d:\left[\frac{n}{\left(\log n\right)^2},\frac{n}{\log n}
ight],$$

and are of  $\Omega(1/n)$  when  $n_d : [\frac{n}{\log n}, n]$ . For (M,E,G), Li et al. [21] proposed a lower bound as  $\Omega(\frac{\sqrt{n}}{n_s\sqrt{n_d}})$  when  $n_d = O(\frac{n}{(\log n)^{2\alpha+6}})$  and  $n_s = \Omega(n^{\frac{1}{2}+\theta})$ , where  $\theta > 0$  is any positive constant. Note that we focus on (M,E,G) in this paper. We derive the more tight lower bounds of (M,E,G) for all cases of  $n_s:(1,n]$  by introducing the twolevel highway system and parallel transmission scheduling, and propose the upper bounds based on some new arguments.

There are some other types of sessions, such as *gathercast* (many-to-one sessions) [33], [34], anycast [35] and manycast [36], etc. We omit the review of works for those sessions, since they are not directly relevant to the scope of this paper.

#### CONCLUSION 8

We study the networking-theoretic multicast capacity bounds for REN under Gaussian Channel model. Based

on percolation theory, we propose two multicast strategies for REN and derive the achievable multicast throughput by considering all cases of  $n_s$ : (1, n] and  $n_d$ : [1, n]. We show that under the assumption of  $n_s = \Theta(n)$ , the per-session multicast throughput derived by our scheme is orderoptimal when  $n_d = O(\frac{n}{(\log n)^{\alpha+1}})$  or  $n_d = \Omega(\frac{n}{\log n})$ . There are still gaps between the lower bounds and upper bounds on multicast capacity of REN for some regimes of  $n_d$ , i.e.,  $n_d: [\frac{n}{(\log n)^{\alpha+1}}, \frac{n}{\log n}]$ . An interesting and challenging issue is to close the gaps on multicast capacity by presenting possibly new tighter upper bounds, and lower bounds, and designing corresponding algorithms to achieve the asymptotic multicast capacity.

# **ACKNOWLEDGMENTS**

The authors would like to thank the anonymous reviewers for their constructive comments. The research of authors is partially supported by the National Basic Research Program of China (973 Program) under Grant No. 2010CB328101 and Grant No. 2010CB334707, the Program for Changjiang Scholars and Innovative Research Team in University, the Shanghai Key Basic Research Project under Grant No. 10DJ1400300, the Expo Science and Technology Specific Projects of China under Grant No. 2009BAK43B37, the US National Science Foundation (NSF) CNS-0832120 and CNS-1035894, the National Natural Science Foundation of China under Grant No. 60828003, the Program for Zhejiang Provincial Key Innovative Research Team, and the Program for Zhejiang Provincial Overseas High-Level Talents (Onehundred Talents Program).

#### REFERENCES

- C. Wang, X.-Y. Li, C. Jiang, S. Tang, and Y. Liu, "Scaling Laws on [1] Multicast Capacity of Large Scale Wireless Networks," Proc. IEEE INFOCOM, 2009.
- P. Gupta and P.R. Kumar, "The Capacity of Wireless Networks," [2] IEEE Trans. Information Theory, vol. 46, no. 2, pp. 388-404, Mar. 2000.
- [3] R. Zheng, "Asymptotic Bounds of Information Dissemination in Power-Constrained Wireless Networks," IEEE Trans. Wireless Comm., vol. 7, no. 1, pp. 251-259, Jan. 2008. L. Xie and P. Kumar, "A Network Information Theory for
- [4] Wireless Communication: Scaling Laws and Optimal Operation,' IEEE Trans. Information Theory, vol. 50, no. 5, pp. 748-767, May 2004.
- [5] A. ÖzgÜr, O. LÉvÊque, and D. Tse, "Hierarchical Cooperation Achieves Optimal Capacity Scaling in Ad Hoc Networks," IEEE Trans. Information Theory, vol. 53, no. 10, pp. 3549-3572, Oct. 2007.
- S. Yi, Y. Pei, and S. Kalyanaraman, "On the Capacity Improvement of Ad Hoc Wireless Networks Using Directional Antennas," Proc. Fourth ACM Int'l Symp. Mobile Ad Hoc Networking and Computing (MobiHoc '03), 2003.
- S.R. Kulkarni and P. Viswanath, "A Deterministic Approach to [7] throughput Scaling in Wireless Networks," IEEE Trans. Information Theory, vol. 50, no. 6, pp. 1041-1049, June 2004. B. Liu, Z. Liu, and D. Towsley, "On the Capacity of Hybrid
- [8] Wireless Networks," Proc. IEEE INFOCOM, 2003.
- U.C. Kozat and L. Tassiulas, "Throughput Capacity of Random Ad Hoc Networks with Infrastructure Support," Proc. Ninth Ann. [9] Int'l Conf. Mobile Computing and Networking (MobiCom '03), 2003.
- [10] A. Zemlianov and G. de Veciana, "Capacity of Ad Hoc Wireless Networks with Infrastructure Support," IEEE J. Selected Areas in Comm., vol. 23, no. 3, pp. 657-667, Mar. 2005.

- [11] J. Gomez and A.T. Campbell, "Variable-Range Transmission Power Control in Wireless Ad Hoc Networks," IEEE Trans. Mobile Computing, vol. 6, no. 1, pp. 87-99, Jan. 2007.
- [12] X.-Y. Li, "Multicast Capacity of Wireless Ad Hoc Networks," IEEE/ACM Trans. Networking, vol. 17, no. 3, pp. 950-961, June 2009.
- [13] A. Keshavarz-Haddad, V. Ribeiro, and R. Riedi, "Broadcast Capacity in Multihop Wireless Networks," Proc. 12th Ann. Int'l
- Conf. Mobile Computing and Networking (MobiCom '06), 2006.
  [14] X. Shakkottai, S. Liu, and R. Srikant, "The Multicast Capacity of Large Multihop Wireless Networks," Proc. Eighth ACM Int'l Symp. Mobile Ad Hoc Networking and Computing (MobiHoc '07), 2007.
- [15] X. Wang, Y. Bei, Q. Peng, and L. Fu, "Speed Improves Delay-Capacity Tradeoff in Motioncast," IEEE Trans. Parallel and Distributed Systems, vol. 22, no. 5, pp. 729-742, May 2011.
- [16] S. Toumpis and A.J. Goldsmith, "Capacity Regions for Wireless Ad Hoc Networks," IEEE Trans. Wireless Comm., vol. 2, no. 4, pp. 736-748, July 2003. [17] T. Cover and J. Thomas, *Elements of Information Theory*. Wiley,
- 2006.
- [18] A. Agarwal and P. Kumar, "Capacity Bounds for Ad Hoc and Hybrid Wireless Networks," ACM SIGCOMM Computer Comm. Rev., vol. 34, no. 3, pp. 71-81, 2004.
- [19] A. Keshavarz-Haddad and R. Riedi, "Multicast Capacity of Large Homogeneous Multihop Wireless Networks," Proc. Sixth IEEE Int'l Symp. Modeling and Optimization in Mobile, Ad Hoc, and Wireless Networks and Workshops (WiOpt '08), 2008.
- [20] M. Franceschetti, O. Dousse, D. Tse, and P. Thiran, "Closing the Gap in the Capacity of Wireless Networks via Percolation Theory," IEEE Trans. Information Theory, vol. 53, no. 3, pp. 1009-1018, Mar. 2007.
- [21] X.-Y. Li, Y. Liu, S. Li, and S. Tang, "Multicast Capacity of Wireless Ad Hoc Networks under Gaussian Channel Model." IEEE/ACM Trans. Networking, vol. 18, no. 4, pp. 1145-1157, Aug. 2010.
- [22] L.-L. Xie and P. Kumar, "On the Path-Loss Attenuation Regime for Positive Cost and Linear Scaling of Transport Capacity in Wireless Networks," IEEE Trans. Information Theory, vol. 52, no. 6, pp. 2313-2328, June 2006.
- [23] O. Dousse, M. Franceschetti, and P. Thiran, "Information Theoretic Bounds on the throughput Scaling of Wireless Relay Networks," Proc. IEEE INFOCOM, 2005.
- [24] A. ÖzgÜr, O. LÉvÊque, and E. Preissmann, "Scaling Laws for One-and Two-Dimensional Random Wireless Networks in the Low-Attenuation Regime," IEEE Trans. Information Theory, vol. 53, no. 10, pp. 3573-3585, Oct. 2007.
- [25] S. Ahmad, A. Jovičić, and P. Viswanath, "On Outer Bounds to the Capacity Region of Wireless Networks," IEEE Trans. Information Theory, vol. 52, no. 6, pp. 2770-2776, June 2006.
- [26] O. Leveque and I. Telatar, "Information-Theoretic Upper Bounds on the Capacity of Large Extended Ad Hoc Wireless Networks," IEEE Trans. Information Theory, vol. 51, no. 3, pp. 858-865, Mar. 2005.
- [27] C. Hu, X. Wang, D. Nie, and J. Zhao, "Multicast Scaling Laws with Hierarchical Cooperation," Proc. IEEE INFOCOM, 2010.
- [28] C. Wang, X.-Y. Li, C. Jiang, S. Tang, and Y. Liu, "Multicast throughput for Hybrid Wireless Networks under Gaussian Channel Model," IEEE Trans. Mobile Computing, vol. 10, no. 6, pp. 839-852, Oct. 2010.
- [29] A. Keshavarz-Haddad and R. Riedi, "Bounds for the Capacity of Wireless Multihop Networks Imposed by Topology and Demand," Proc. Eighth ACM Int'l Symp. Mobile Ad Hoc Networking and Computing (MobiHoc '07), 2007.
- [30] B. Tavli, "Broadcast Capacity of Wireless Networks," IEEE Comm. Letters, vol. 10, no. 2. pp. 68-69, Feb. 2006.
- [31] A. Keshavarz-Haddad and R. Riedi, "On the Broadcast Capacity of Multihop Wireless Networks: Interplay of Power, Density and Interference," Proc. Fourth Ann. IEEE Comm. Soc. Conf. Sensor, Mesh and Ad Hoc Comm. and Networks (SECON '07), 2007.
- [32] P. Jacquet and G. Rodolakis, "Multicast Scaling Properties in Massively Dense Ad Hoc Networks," Proc. 11th IEEE Int'l Conf. Parallel and Distributed Systems (ICPADS '05), 2005.
- [33] D. Marco, E. Duarte-Melo, M. Liu, and D. Neuhoff, "On the Manyto-One Transport Capacity of a Dense Wireless Sensor Network and the Compressibility of Its Data," Proc. IEEE Second Int'l Conf. Information Processing in Sensor Networks (IPSN '03), 2003.
- [34] A. Giridhar and P. Kumar, "Computing and Communicating Functions over Sensor Networks," IEEE J. Selected Areas in Comm., vol. 23, no. 4, pp. 755-764, Apr. 2005.

- [35] V. Lenders, M. May, and B. Plattner, "Density-Based Anycast: A Robust Routing Strategy for Wireless Ad Hoc Networks," IEEE/ ACM Trans. Networking, vol. 16, no. 4, pp. 852-863, Aug. 2008.
- [36] C. Carter, S. Yi, P. Ratanchandani, and R. Kravets, "Manycast: Exploring the Space Between Anycast and Multicast in Ad Hoc Networks," Proc. Ninth Ann. Int'l Conf. Mobile Computing and Networking (MobiCom '03), 2003.



Cheng Wang received the BS degree in the Department of Mathematics and Physics from Shandong University of Technology in 2002, the MS degree in the Department of Applied Mathematics from Tongji University in 2006, and the PhD degree in the Department of Computer Science from Tongji University in 2011. His research interests include wireless communications and networking, network coding, and distributed computing.



Changjun Jiang received the PhD degree at the Institute of Automation, Chinese Academy of Sciences, Beijing, China, in 1995, and conducted postdoctoral research at the Institute of Computing Technology, Chinese Academy of Sciences, in 1997. Currently, he is a professor with the Department of Computer Science and Engineering, Tongji University, Shanghai. He is also a council member of China Automation Federation and Artificial Intelligence Federation,

the vice director of the Professional Committee of PetriNet of China Computer Federation, the vice director of the Professional Committee of Management Systems of China Automation Federation, and an information area specialist of Shanghai Municipal Government. His research interests include concurrent theory, Petrinet, and formal verification of software, concurrency processing and intelligent transportation systems. He is a member of the IEEE.



Xiang-Yang Li (M'99, SM'08) received the Bachelor's degree in the Department of Computer Science and the Bachelor degree in the Department of Business Management from Tsinghua University, China, in 1995, the MS and PhD degrees in the Department of Computer Science from the University of Illinois at Urbana-Champaign, in 2000 and 2001, respectively. He is an associate professor of computer science at the Illinois Institute of Technology. He

serves as an editor of several journals, including IEEE Transactions on Parallel and Distributed Systems (TPDS), and Networks: An International Journal. He also serves in Advisory Board of Ad Hoc and Sensor Wireless Networks: An International Journal from 2005, and IEEE Computing Now from 2011. He was a guest editor of several special issues, e.g., ACM Mobile Networks and Applications, IEEE Journal on Selected Areas in Communications (JSAC). In June 2008, he published a monograph Wireless Ad Hoc and Sensor Networks: Theory and Applications, by Cambridge University Press. He also coedited the book "Encyclopedia of Algorithms," by Springer publisher, as the area editor for mobile computing. He is a senior member of the IEEE.



Shaojie Tang received the BS degree in radio engineering from Southeast University, China, in 2006. Since 2006, he is currently working toward the PhD degree in the Department of Computer Science, Illinois Institute of Technology. His current research interests include algorithm design and analysis for wireless ad hoc networks, wireless sensor networks, and online social networks.



Yuan He received the BE degree from the University of Science and Technology, China, the ME degree from Institute of Software, Chinese Academy of Sciences, and the PhD degree from Hong Kong University of Science and Technology. He is a member of Tsinghua National Laboratory for Information Science and Technology. Now, he works as a postdoc fellow with Professor Yunhao Liu in the Department of Computer Science and Engineering, Hong Kong

University of Science and Technology. His research interests include sensor networks, peer-to-peer computing, and pervasive computing. He is a member of the IEEE and the ACM.



Xufei Mao received the BS degree from Shenyang University of Technology, the MS degree from Northeastern University, China, and the PhD degree in computer science from Illinois Institute of Technology. He is an assistant professor in the Department of Computer Science, Beijing University of Posts and Telecommunications, China. His research interests include design and analysis of algorithms for wireless sensor networks and the design and

implementation of large-scale wireless sensor network systems. He is a student member of the IEEE.



Yunhao Liu (SM'06) received the BS degree in the Department of Automation from Tsinghua University, China, in 1995, and the MA degree from Beijing Foreign Studies University, China, in 1997, and the MS and PhD degrees in computer science and engineering from Michigan State University, in 2003 and 2004, respectively. He is a member of the Tsinghua National Laboratory for Information Science and Technology, and the director of Tsinghua National MOE Key Labora-

tory for Information Security. He is also a faculty in the Department of Computer Science and Engineering, Hong Kong University of Science and Technology. He is a senior member of the IEEE, and the ACM distinguished speaker.

For more information on this or any other computing topic, please visit our Digital Library at www.computer.org/publications/dlib.